

NEXTREMA®

THE Y

C.M.S.S.

7 3 F

Glass-ceramics engineered and designed for extreme conditions



Contents

- 4 NEXTREMA® High-tech & functional design material
- 6 NEXTREMA[®] An all-round talent
- 8 All materials at a glance
- 10 Standard forms of delivery
- 15 Technical features

SCHOTT is a leading international technology group in the areas of specialty glass and glass-ceramics. With more than 130 years of outstanding development, materials and technology expertise we offer a broad portfolio of high-quality products and intelligent solutions that contribute to our customers' success.

This is also what the SCHOTT NEXTREMA® brand stands for. With high-performance glass-ceramic, SCHOTT offers a portfolio of materials that opens completely new fields of application for engineers and designers with its exceptional technical properties. As a real multi-talent, NEXTREMA® demonstrates what makes glass-ceramic a ground-breaking and unique solution, particularly in high temperature environments.

NEXTREMA® High-tech & functional design material

4

In the construction of technical applications, your main interest are physical and chemical parameters, robustness under extreme temperature loads and high chemical resistance.

With NEXTREMA®, we offer you a high-tech material with a variety of features. Particularly in high-temperature environments, where other materials such as plastic, conventional glass or metal show their limitations, NEXTREMA® is your alternative.

Colors and shapes are your world. You know that design is crucial for innovation and differentiation.

No NEXTREMA® is like another. We would like to supply you with glass-ceramic that corresponds to your requirements as precisely as possible. This is why NEXTREMA® is available in six types, different shapes, and appearances. This material will give your design a ground-breaking face.


Are you ready for innovative developments? Then start thinking of solutions never seen before.











NEXTREMA[®] An all-round talent

With NEXTREMA[®] we offer engineers and designers a unique and homogeneously colored glass-ceramic material platform that suits your needs.

All six types have the following material benefits in common:

Operating temperature up to 950 °C (1,742 °F)

Warm, warmer, hot: NEXTREMA[®] glass-ceramic shows its real strength under conditions of extreme temperatures. We have the right type of NEXTREMA[®] for the widest range of temperatures – up to 950 °C (1,742 °F).

Near zero thermal expansion

The innovative potential is expanded with NEXTREMA[®], not the material itself. The intelligent microstructure of NEXTREMA[®] results in near zero thermal expansion, enabling the glass-ceramic to keep its shape in a high temperature environment.



950

Thermal shock resistance

Nothing shocks NEXTREMA[®]. Quick change of temperature? Fire and ice? Thanks to the thermal shock resistance of NEXTREMA[®], thermal material failure is a thing of the past.



Wide transmittance spectrum

Specific to the type and thickness of NEXTREMA®, there are different transmission ranges. These are important for certain technical applications.



Surface resistance and gas impermeability

Thanks to its unique surface finish, NEXTREMA® has multiple resistance to acids and bases. This means it can be used in aggressive environments.

Process inert

Without discussion: NEXTREMA® is practically process inert. Even under extreme conditions, the material will not have negative interactions with the process environment. There are no interfering process factors such as gas emissions from organic components.



Robustness at high temperatures

Strong under heat: NEXTREMA[®] exceeds where other materials fail. This is why exceptionally high mechanical stability under high temperatures is important. It makes the crucial difference even with thin plates in large formats.

All materials at a glance

In addition, each material type has further specific material benefits to offer engineers and designers alike a unique glass-ceramic material platform that suits your needs.




NEXTREMA® transparent (724-3)

- Highest thermal shock resistance of all NEXTREMA® types
- Excellent transparency
- High transmission in short wave infrared (IR) range



NEXTREMA® translucent white (724-5)

- Broadest overall IR transmission window of all NEXTREMA® types below 2,800 nm
- Highest level of chemical resistance against acids and alkali solutions
- Visible light reduction in combination with high IR transmission




NEXTREMA® opaque white (724-8)

- Highest maximum temperature resistance of up to 950 °C (1,742 °F)
- Visible light diffusing properties
- Highest level of chemical resistance against acids and alkali solutions



NEXTREMA® tinted (712-3)

- Highest bending strength of all NEXTREMA® types (of up to 165 MPa)
- Visible light reduction in combination with high IR transmission
- Thermal shock resistance of up to 800 °C (1,472 °F)




NEXTREMA® translucent bluegrey (712-6)

- Highest maximum temperature resistance of up to 950 °C (1,742 °F)
- Unique translucent design
- Visible light reduction in combination with high IR transmission



NEXTREMA® opaque grey (712-8)

- Highest maximum temperature resistance of up to 950 °C (1,742 °F)
- Highest thermal insulation properties of all NEXTREMA® types due to lowest overall transmission in IR range



Standard forms of delivery

Current status of availability by material and form of delivery on request. Not all combinations are available. Other forms of delivery are available upon your request.

Flat random sheets (without any edge treatment)

Length	1,600 mm or 1,954 mm
Width	900 mm or 1,100 mm
Thickness	3, 4, 5 mm (standard)
	≥ 6 mm (on request)

Flat cut-to-size panels

Diameter	20 – 1,075 mm
Thickness	2 – 6 mm (standard)
	8 – 16 mm (on request)

Thickness	Standard length Min. – Max.	Standard width Min. – Max.	Profile
2 mm	50 – 1,915 mm	50 – 860 mm	On request
3 mm	50 – 1,930 mm	50 – 1,075 mm	C, U, V
4 mm	50 – 1,930 mm	50 – 1,075 mm	C, U, V
5 mm	50 – 1,930 mm	50 – 1,075 mm	C, U, V
6 mm	50 – 1,930 mm	50 – 1,060 mm	C, U, V
≥ 8 mm	50 – on request	50 – 960 mm	C, U, V

Bent panels

Formats of bent panels on request. Various shapes are available. Please contact us for further information.



Mechanical treatment

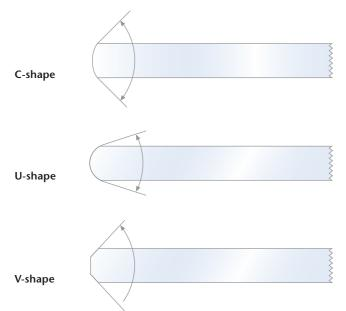
Grinding profile Drilled borehole Bevelled edges (width) Lasering, polishing, sandblasting and printing* Seamed, C-,U-,V-Shape, others on request \emptyset 10 mm – \emptyset 200 mm 5 mm – 20 mm

on request

*Printing and decoration only on flat surface for laboratory and infrared (IR) heaters or hot plates.



Grinding profiles




Dimensional tolerances and material defects

With regard to the specific format all of the following characteristics refer to the net size, as agreed upon with the customer. Other forms of delivery are available on request.

Flat cut-to-size

Characteristics / Areas / Location	Tolerance
Thickness t	
t = 2.0 mm	± 0.3 mm
t = 3.0 / 4.0 / 5.0 mm	± 0.2 mm
t = 6.0 mm	± 0.3 mm
Edge length l	
l ≤ 500 mm	± 1.0 mm
l > 500 mm	± 1.5 mm
Squareness (ISO 1101) (depending on the edge length I)	
l ≤ 500 mm	≤ 1.0 mm
l > 500 mm	≤ 1.5 mm
Flatness along the diagonal D (depending on edge length I)	
l ≤ 300 mm	≤ 0.3 mm
l > 300 mm	Max. 0.3% x D
Corner radius r	
r ≤ 5 mm	± 5.0 mm
r ≤ 20 mm	± 1.0 mm
r > 20 mm	± 2.0 mm
Drilled holes	
Diameter of drilled holes	± 0.5 mm
Borehole position to reference	± 1.5 mm


Other forms of delivery are available on request.



Technical features

All technical data presented in this product brochure must be understood as typical average values. Detailed information on the different material types is documented in separate material data sheets or will be provided on the customer's special request. Specifications are subject to change without prior notice.

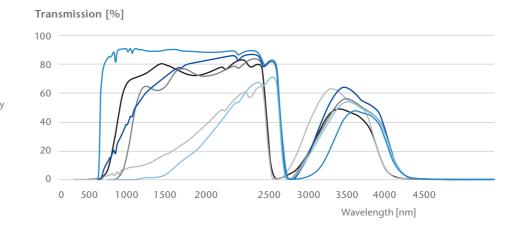
Values, for which no generally accepted measuring method exist, such as by a technical standard, are specified and explained. Please contact us for detailed information.



Optical characteristics


General appearance

Transparent, translucent white, opaque white, tinted, translucent bluegrey and opaque grey. One side with nubs available on request. Grooved surface for tinted, translucent bluegrey and opaque grey on request.



This graph is based on data from individual measurements. Deviations may result from manufacturing process. Typical transmission graph of different ceramization states with sample thickness of approximately 4 mm.

NEXTREMA® 724-8 opaque white
NEXTREMA® 712-3 tinted
NEXTREMA® 712-6 translucent bluegrey
NEXTREMA® 724-3 transparent
NEXTREMA® 724-5 translucent white
NEXTREMA® 712-8 opaque grey



Mechanical characteristics (at room temperature)

 ρ approx. 2.5 – 2.6 g/cm³

E approx. 84 – 95 x 10³ MPa

µ approx. 0.25 – 0.26

HK 01/20 approx. 570 – 600

 $\sigma_{_{bB}}$ approx. 100 – 165 MPa

The impact resistance of NEXTREMA[®] depends on the kind of installation, size, thickness and geometry of the panel, type of impact and especially on drilled holes and their position in the material.

Therefore, information regarding impact resistance can only be given with knowledge of the respective and defined application (especially in combination with the technical standards regarding impact resistance that have to be met for some applications). The quality of the grinding profile has an important influence according to the impact resistance.

0 %

Material 724-3 (t = 4 mm)

 $\begin{array}{l} R_a \leq 0.20 \ \mu m \\ Rms \leq 0.25 \ \mu m \end{array}$

Density

Modulus of elasticity (ASTM C-1259)

> Poisson's ratio (ASTM C-1259)

Knoop hardness (ISO 9385)

Bending strength (DIN EN 1288, Part 5, R45)

Impact resistance

Porosity (ISO 9385)

Roughness



Thermal characteristics

Excellent temperature and thermal shock resistance

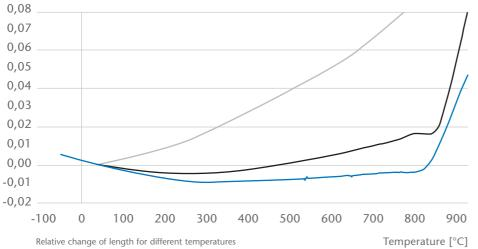
NEXTREMA® performs even when exposed to high temperatures or rapid temperature changes. Due to its excellent resistance to temperatures of up to 950 °C (1,742 °F) and thermal shocks NEXTREMA® is the ideal solution for high temperature applications where glass properties are beneficial.

Coefficient of linear thermal expansion (DIN ISO 51045-1, DIN ISO 7991)

In certain applications, the coefficient of mean linear thermal expansion and, therefore, the total change of length of a NEXTREMA® part within a specified temperature range is important to its function. The following mean coefficient values and the graph on the right show the temperature dependency.

CTE in different temperature ranges

α _(-50 °C; 100 °C)	-0.8 – 0.6 x 10 ⁻⁶ K ⁻¹
α _(0 °C; 50 °C)	-0.8 – 0.6 x 10 ⁻⁶ K ⁻¹
α _(20°C; 300 °C)	-0.4 – 0.9 x 10 ⁻⁶ K ⁻¹
α _(300°C; 700 °C)	0.1 – 1.6 x 10 ⁻⁶ K ⁻¹



Thermal expansion in dependence on the temperature (for selected NEXTREMA® types)

NEXTREMA® 712-3 tinted NEXTREMA® 724-3 transparent NEXTREMA® 724-8 opaque white

 $C_{p(20-100^{\circ}C)}$ 0.80 – 0.85 J / (g x K)

 $\lambda_{_{(90\,^\circ\text{C})}}$ 1.5 – 1.7 W / (m x K)

MTG 400 - 800 K

Resistance of the material to temperature differences between a defined hot zone and cold edge of room temperature, without cracking due to thermal stress.

TSR 600 - 820 °C (1,112 - 1,508 °F)

Resistance of the material to thermal shock when the hot material is splashed with cold water at room temperature, without cracking due to thermal stress.

The temperature / time load capacity specifies the maximum permissible temperatures for load times of the material, below which no cracking should occur due to thermal stress. The temperature / time load data for uneven and even temperature

distributions (e.g. homogeneous heating conditions) within the material are different.

TTLC / Short term load (1h)	[°C] > 650 – 950 / [°F] > 1,202 – 1,742	Homogeneous heating
TTLC / Continuous load (5,000 h)	[°C] > 550 - 850 / [°F] > 1,022 - 1,562	of the material
TTLC / Short term load (1h)	[°C] 450 – 750 / [°F] 842 – 1,382	Inhomogeneous heating of the material
TTLC / Continuous load (5,000 h)	[°C] 400 – 560 / [°F] 752 – 1,040	

Specific heat capacity

Thermal conductivity (DIN 51936, ASTM E 1461-01)

> Maximum temperature gradient (MTG)

Thermal shock resistance (TSR)

Temperatur / time load capacity (TTLC)

Chemical characteristics

Principal constituents (reference: DIN EN 1748-2-1)

The principal constituents of all the ceramic materials are as follows:

Component	Symbol	Percentage per mass
Silicon dioxide	SiO ₂	50 % - 80 %
Aluminium oxide	Al ₂ O ₃	15 % – 27 %
Lithium oxide	Li ₂ O	0 % - 5 %
Zinc oxide	ZnO	0 % - 5 %
Titanium oxide	TiO ₂	0 % - 5 %
Zirconium oxide	ZrO ₂	0 % - 5 %
Magnesium oxide	MgO	0 % - 8 %
Calcium oxide	CaO	0 % - 8 %
Barium oxide	BaO	0 % - 8 %
Sodium oxide	Na ₂ O	0 % - 2 %
Potassium oxide	K ₂ O	0 % - 2 %
Other (trace content on request)		0 % - 5 %

The materials do not contain any harmful substances according to the European directive 2002/95/EC "Hazardous Substances in electrical and electronically Equipment" and fulfill the terms of RoHS without any concerns.

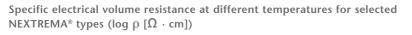
Federal Republic of Germany waste disposal regulations differentiate five classes of waste, Z0 (non-restricted disposal), Z3 (household waste), and up to Z5 (highly toxic waste). All NEXTREMA® materials are classified as non-restricted disposal. Local government regulations may differ. Please contact the local authority if needed. NEXTREMA® must not be disposed of in recycling boxes for standard glass (e.g. glass bottles).

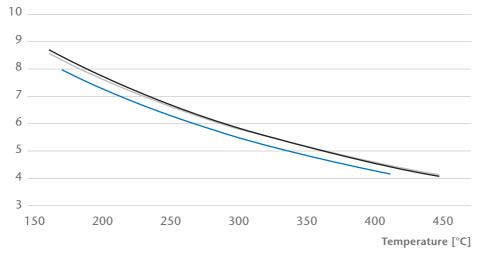
Chemical resistance

End of life usage

The chemical resistance of NEXTREMA® is more extensive than that of most other comparable materials.

Acid resistance (DIN 12116)	S	1 – 2
Alkaline resistance (ISO 695)	А	1 – 2
Hydrolytic class (DIN ISO 719)	HGB	1







Electrical characteristics

Specific electrical volume resistance (DIN 52326)		
log p _(250 °C)	$\Omega\cdot cm$	6.6 – 7.2
log p _(350 °C)	$\Omega\cdot cm$	5.2 – 5.7
t _{K100}	°C	175 – 207

6.5 - 7.8

€_{R (1 MHz, 25 °C)}

 $\tan \delta_{(1 \text{ MHz, 25 °C})}$ 0.002 – 0.02

Acoustic characteristics


V _{Long.} [m/s]	6,300 – 6,700
--------------------------	---------------

The acoustic velocity value is valid for longitudinal propagation of acoustic waves and is a calculated value, using measurements according to the referred standard.

Dielectric constant (DIN 53483)

Dielectric loss tangent (DIN 53483)

> Acoustic velocity (ASTM C-1259)




NEXTREMA® is open for your ideas

Can you imagine NEXTREMA[®] being used in your product solution or project? Then do not hesitate to contact us for further technical evaluation and consultancy.

We will gladly be of assistance:

info.nextrema@schott.com Phone +49 (0)6131/66-25431 www.schott.com/nextrema

It is the sole responsibility of the customer to evaluate and determine whether NEXTREMA®, in particular its quality and product characteristics, is fit for the intended use and application as envisioned by the customer. All product descriptions and technical information provided by SCHOTT AG do not release the customer from their responsibility to check the suitability for the intended use, including, without limitation, the processing and combination with other materials, and application. Use, installation and application is beyond SCHOTT's control and the sole responsibility of the customer. SCHOTT AG strongly recommends the customer to perform usability tests during the application design and development phase of the final product.



SCHOTT AG Hattenbergstrasse 10 55122 Mainz Germany Phone +49 (0)6131/66-25431 info.nextrema@schott.com www.schott.com/nextrema





50126 ENGLISH/ROW 04/2019 ali/schmidt Printed in Germany